YF Series 4 Tumbler Miniature Switchlocks

Features/Benefits

- Multi-pole and multi-position
- Positive detent
- Low level and power capability

Typical Applications

- Computer servers
- Point-of-sale terminals
- Cash registers



® **FL** (1)® Models Available

Specifications

CONTACT RATING: Q contact material: 4 AMPS @ 125 V AC or 28 V DC; 2 AMPS @ 250 V AC (UL/CSA). See page M-14 for additional ratings.

ELECTRICAL LIFE: 10,000 make-and-break cycles at full load. CONTACT RESISTANCE: Below 10 m Ω typ. initial @

2-4 V DC, 100 mA, for both silver and gold plated contacts. INSULATION RESISTANCE: 10⁹ Ω min.

DIELECTRIC STRENGTH: 1,000 Vrms min. @ sea level.

INDEXING: 45°:3 positions max., 90°:2 positions max.

Materials

LOCK: Zinc alloy with stainless steel facing. 4 tumbler, single bitted lock with integral detent mechanism.

KEYS: Two nickel plated brass keys with code number. SWITCH HOUSING: 6/6 Nylon (UL 94V-2).

CONTACTS & TERMINALS: Q contact material: Copper, silver plated. See page L-14 for additional contact materials.

MOUNTING NUT: Brass, bright zinc plated.

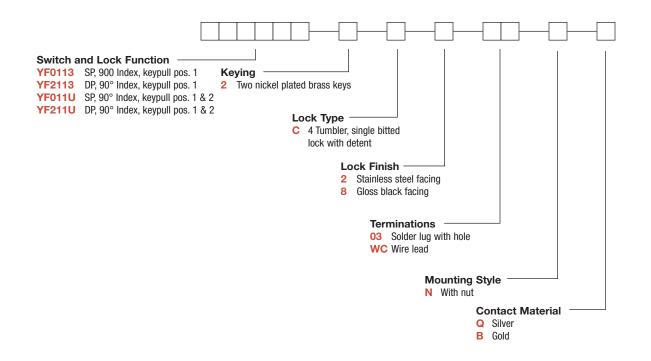
TERMINAL SEAL: Epoxy.

NOTE: Any models supplied with Q or B contact material are RoHS compliant.

NOTE: Specifications and materials listed above are for switchlocks with standard options. For information on specific and custom switchlocks, consult Customer Service Center.

Build-A-Switch

To order, simply select desired option from each category and place in the appropriate box. Available options are shown and described on pages L–12 through L–14. For additional options not shown in catalog, consult Customer Service Center.

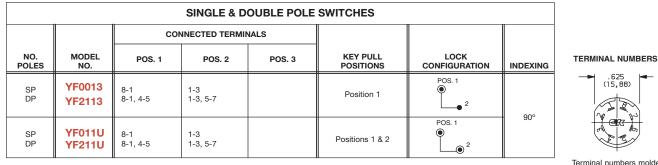




Switchlock

C&K YF Series 4 Tumbler Miniature Switchlocks

SWITCH AND LOCK FUNCTION



All models \circ \bullet with all options when ordered with 'Q' contact material.

LEGEND

• = Detent Positions (45^e or 90^e) • = Key pull possible in these positions.

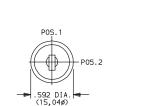
= Stop Positions

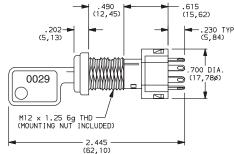
۲





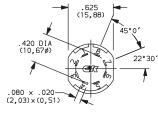
Terminal numbers molded on bottom of housing.





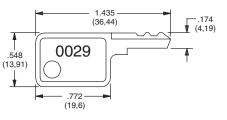
Part number shown: YF01132C203NQ

KEYING



TERMINAL NUMBERS MOLDED ON HOUSING

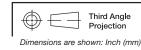
2 TWO NICKEL PLATED BRASS KEYS



Key Part Number: 119091029

NOTE: All orders keyed alike with code number on key. For more than one key code, replacement keys, or other special features, consult Customer Service Center.

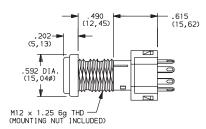




Specifications and dimensions subject to change

C&K YF Series 4 Tumbler Miniature Switchlocks

С 4 TUMBLER, SINGLE BITTED LOCK WITH DETENT



LOCK FINISH ----

8

GLOSS BLACK FACING

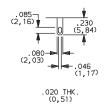
2 STAINLESS STEEL FACING



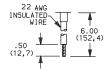


L-13

03 SOLDER LUG WITH HOLE



WC WIRE LEAD



Black wire standard, other colors and lengths available, consult Customer Service Center. UL style 1015.



Dimensions are shown: Inch (mm) Specifications and dimensions subject to change



YF Series 4 Tumbler Miniature Switchlocks

MOUNTING STYLE Switch and Lock Assembly Instructions Ν WITH NUT PANEL MOUNTING LOCK MUST BE IN PANEL BEFORE ATTACHING SWITCH BASE .566-(14,38) KEY SHOWN IN POSITION ONE SWITCH BASE M12 × 1.25 6g THD. 472 DIA. 637 (11,99) (16, 18) .157 THK. (3,99) .420 (10,67) ALIGN TAB WITH SLOT Nut part number: 179090123 4 TUMBLER LOCK Panel thickness: .300 (7,62) max. AND SNAP TOGETHER NOTE: Switch installation is permanent. Switch cannot be removed from lock after assembly. Attempts to separate switch and lock may damage switch.

CONTACT MATERIAL

OPTION CODE	RoHS COMPLIANT*	RoHS COMPATIBLE*	CONTACT AND TERMINAL MATERIAL	RATING	
Q	YES	YES	SILVER ²	POWER	4 AMPS @ 125 V AC or 28 V DC; 2 AMPS @ 250 V AC (UL/CSA).
В	YES	YES	GOLD ¹	LOW LEVEL/DRY CIRCUIT	0.4 VA MAX. @ 20 V AC or DC MAX.

* Note: See Technical Data section of this catalog for RoHS compliant and compatible definitions and specifications.

¹ CONTACTS & TERMINALS: Copper, with gold plate over nickel plate.
² CONTACTS & TERMINALS: Copper, silver plated (standard with all termination options).

All models . All models with all options when ordered with 'Q' contact material.

AVAILABLE HARDWARE



Material: Brass Finish: Nickel plate



Specifications and dimensions subject to change



Key Code: 0029 PART NO. (ONE KEY)

960B10029